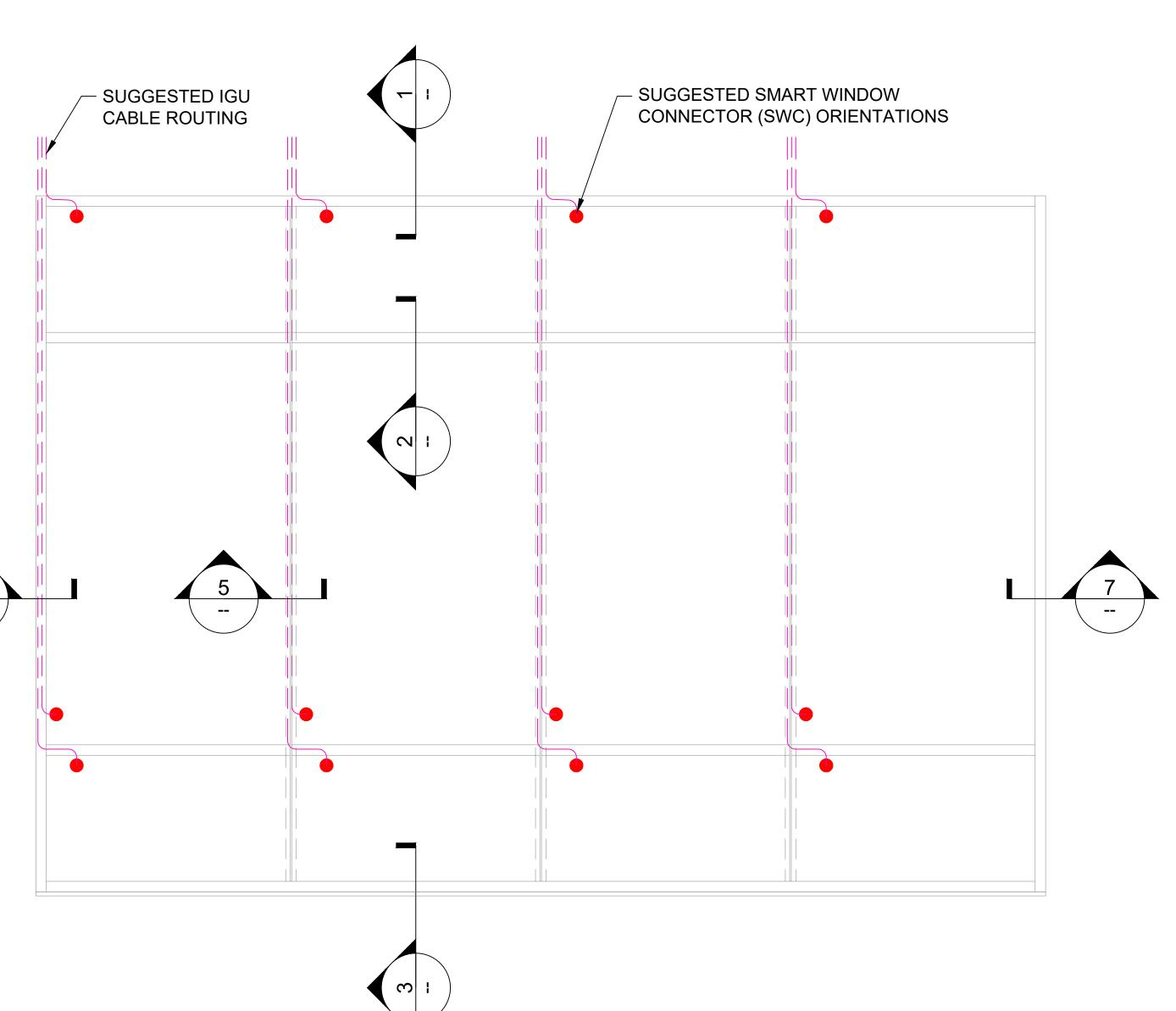


NOTES:

- 1. INSTALLER TO PROVIDE GROMMETS AT ALL FRAME PENETRATIONS WHERE POSSIBLE TO AVOID CABLE DAMAGE.
- 2. INSTALLER TO LABEL IGU CABLES WITH IGU NAME TO WHICH IT IS CONNECTED.
- WHEN GLAZING POCKET CANNOT ACCOMMODATE IGU/SWC, INCORPORATE SERVICE LOOP INTO IGU CABLING. MAKE CONNECTION TO SWC AS YOU ARE GLAZING AND PUSH CONNECTOR THROUGH HOLE AND INTO MULLION.
- 4. NO WIRE ROUTING IN SILL.

- MIN. 7/16" DIA. HOLE FOR IGU CABLE



TYPICAL ELEVATION

SCALE: NONE

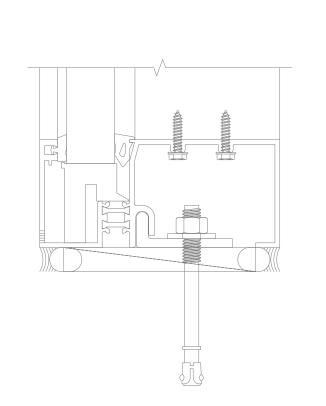
- IGU CABLE CONNECTION TO IGU SWC IN GLASS POCKET - MIN. 7/16" DIA. HOLE FOR IGU CABLE TO FILE ALL EDGES SMOOTH. INSTALL SILICONE GROMMET,

BACKFILL WITH SILICONE SEALANT. DETAIL 2

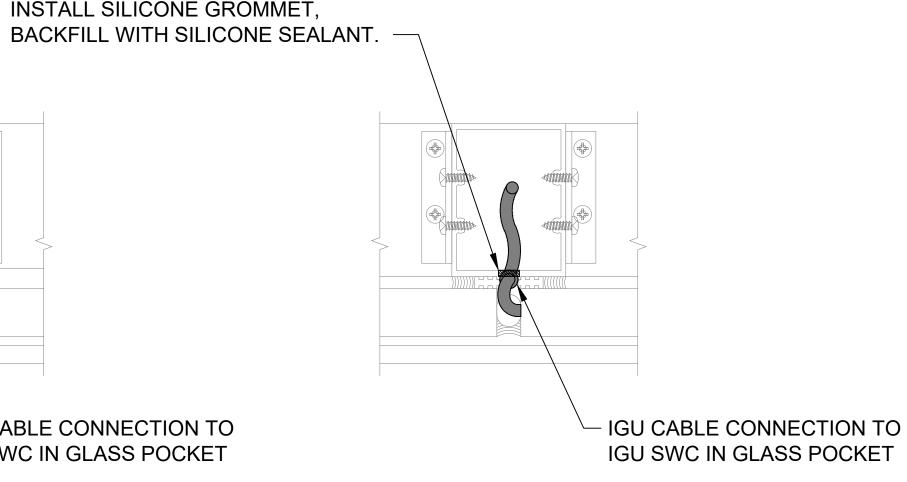
NO CABLE ROUTING IN SILL

HORIZONTAL MULLION

HEAD



TO FILE ALL EDGES SMOOTH. INSTALL SILICONE GROMMET, - IGU CABLE CONNECTION TO IGU SWC IN GLASS POCKET



MIN. 7/16" DIA. HOLE FOR IGU CABLE

BACKFILL WITH SILICONE SEALANT. -

TO FILE ALL EDGES SMOOTH.

INSTALL SILICONE GROMMET,

IGU CABLE CONNECTION TO IGU SWC IN GLASS POCKET

DETAIL 7

RIGHT JAMB

DETAIL 5 VERTICAL MULLION

DETAIL 3 DETAIL 4 LEFT JAMB

INSTALLATION DETAILS: FOR EFCO - 955-SSG (CW)

SCALE: 1:2

VIEW INC. CONFIDENTIAL: THIS DOCUMENT AND THE INFORMATION CONTAINED IN IT ARE CONFIDENTIAL, AND CANNOT BE COPIED OR DISCLOSED IN WHOLE OR IN PART WITHOUT THE EXPRESS WRITTEN CONSENT OF VIEW, INC.®

view

195 SOUTH MILPITAS BLVD.

MILPITAS, CA 95035

www.viewglass.com

v. 408/263.9200

VIEW, INC.®